givex

YOUR CUSTOMER ENGAGEMENT PARTNER

Givex provides merchants with the analytics needed to support customer engagement programs, manage margins and improve employee performance.

DISCLAIMER

Certain statements contained in this presentation (the "Presentation") relating to Givex Information Technology Group Limited, including its subsidiaries, (collectively, "Givex", or the "Company") constitute "forward-looking statements", within the meaning of applicable securities laws, including without limitation, statements regarding future estimates, business plans and/or objectives, sales programs, forecasts and projections, assumptions, expectations, and/or beliefs of future performance. Such "forward-looking statements" involve known and unknown risks and uncertainties that could cause actual and future events to differ materially from those anticipated in such statements. Forward looking statements include, but are not limited to, statements with respect to commercial operations, future growth, the overall projected size of the market and other information that is based on forecasts of future results and other key management assumptions. The Company assumes no responsibility to update or revise forward-looking information to reflect new events or circumstances unless required by law.

Future Oriented Financial Information: To the extent any forward-looking information in this Presentation constitutes "future-oriented financial information" or "financial outlooks" within the meaning of applicable Canadian securities laws, such information is being provided to demonstrate anticipated results and the reader is cautioned that this information may not be appropriate for any other purpose and the reader should not

place undue reliance on such future-oriented financial information and financial outlooks. Future-oriented financial information and financial outlooks, as with forward-looking information generally, are, without limitation, based on the assumptions and subject to the risks set out above. The company's actual financial position and results of operations may differ materially from management's current expectations and, as a result, Givex's revenue and profitability may differ materially from the revenue and profitability profiles provided in this Presentation. Such information is presented for illustrative purposes only and may not be an indication of our actual financial position or results of operations.

This Presentation includes market and industry data obtained from various publicly available sources and other sources believed by the Company to be true. Although the Company believes it to be reliable, the Company has not independently verified any of the data from third party sources referred to in this presentation or analyzed or verified the underlying reports relied upon or referred to by such sources, or ascertained the underlying assumptions relied upon by such sources. The Company does not make any representation as to the accuracy of such information.

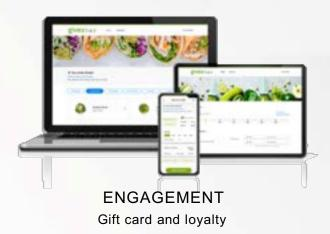
This Presentation does not constitute an offer to sell or a solicitation of an offer to buy any securities of the Company.

The securities of the Company have not been, and will not be, registered under the United States Securities Act of 1933, as amended, or any state securities laws, and such securities may not be offered or sold in the United States or to U.S. persons unless registered or exempt therefrom.

This presentation uses certain non-IFRS measures to evaluate the performance of the Company. Adjusted EBITDA defined as net profit (loss) excluding interest, taxes, depreciation and amortization (EBITDA) as adjusted for share-based compensation and related expenses, foreign exchange gains and losses and transaction-related expenses including those related to going public. The term "Adjusted EBITDA" does not have any standardized meaning prescribed within International Financial Reporting Standards ("IFRS") and therefore may not be comparable to similar measures presented by other companies. Such measures should not be considered in isolation or as a substitute for measures of performance prepared in accordance with IFRS. Management believes that these non-IFRS financial measures provide useful information to readers as a supplement to reported IFRS financial information.

Management reviews these non-IFRS financial measures on a regular basis and uses them to evaluate and manage the performance of the Company's operations. These measures should be evaluated only in conjunction with the Company's comparable IFRS financial measures.

WHAT WE DO





We provide IT services to hospitality and retail merchants that capture the detail created when a consumer transacts with a merchant in-store or online.



PAYMENTS Digital and in-store

g

*l*e



INTEGRATION 1,000+ APIs




POINT-OF-SALE Cloud-based and secure



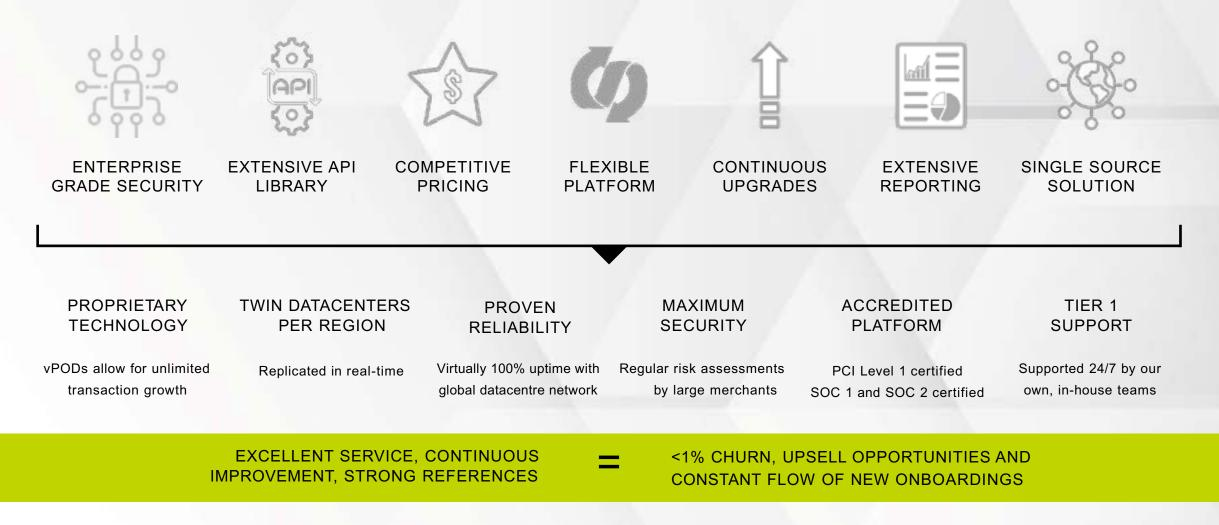
ANALYTICS Extensive and real-time

WHO WE DO IT FOR

PRESENTING SOME OF THE WORLD'S LARGEST BRANDS ACROSS 118,000 MERCHANT LOCATIONS



WHY MERCHANTS CHOOSE US





5

MANAGEMENT PRESENTATION

HOW WE MAKE MONEY



Service & Payments Revenue

- Monthly, recurring service fees
- Regular reoccurring fees
- Card production revenue
- Transaction fees
- Online ordering and related apps
- Managed services
- Installation fees
- Support fees
- Payments (Merchant of Record, GivexPay, Giftpass)

Hardware & Other

- Hardware sales (POS, Kiosks, KDS, unattended retail)
- Development fees

WHY INVEST?



- Stable company
- Strong cash balance
- Consistent growth
- Low churn rate
- Global footprint
- Excellent branding
- Merchant base of 122,000 active locations
- Strong team with deep experience
 - 22% of staff has been with Givex for 10+ years
 - 38% of staff has been with Givex for 5+ years



COMPANY HIGHLIGHTS



/e

PERFORMANCE DURING FISCAL YEARS 2018-2022



¹Adjusted EBITDA was \$8.3 million in 2021 compared to \$9 million in 2020. However, when normalized for the Canadian Government's COVID-19 wage subsidy, which was \$1 million in 2021 compared to \$3.3 million in 2020, adjusted EBITDA increased 28% in 2021 compared to 2020.

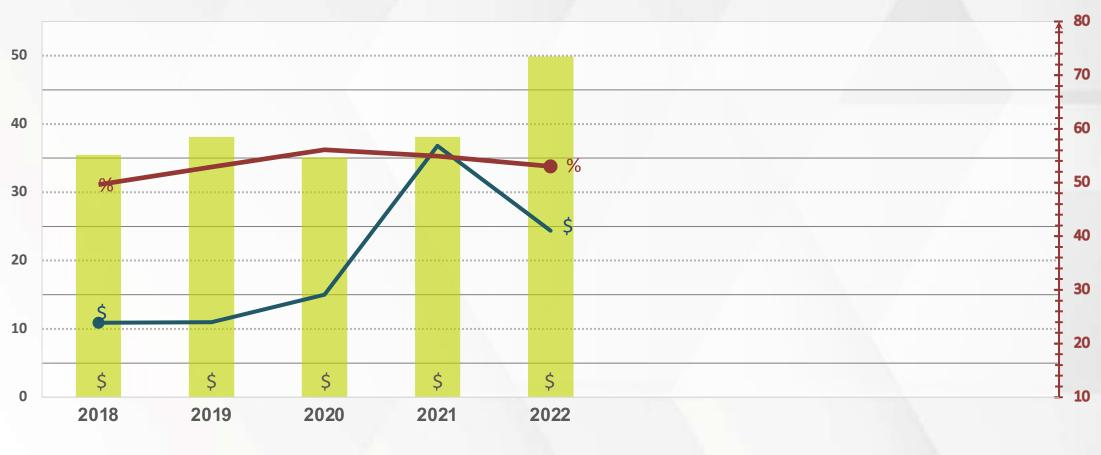
MANAGEMENT PRESENTATION

*As defined in disclaimer on pg. 2.

OPERATIONAL HIGHLIGHTS 2018-2022

Gross Profit, Compensation and Cash Analysis

\$MM



Gross Profit — Cash & Cash Equivalents — Employee Compensation (as a % of Gross Profit)



%

HOW WE'LL CONTINUE TO GROW



M&A

- Continued growth with strategic acquisitions & maintain earnings
- Acquired Kalex, Loyalty Lane
 and Counter Solutions in 2022



LAND & EXPAND

- Upsell high margin services & modules to existing merchants
- Increase active locations



ORGANIC GROWTH

- Acquire merchants through direct sales, resellers & RFPs
- Continued RFP success in all markets



BOARD OF DIRECTORS

DON GRAY

CHAIRMAN, CEO

Mr. Gray has been part of the Information Technology industry for over four decades. He has many years of experience in start-ups, turnarounds, acquisitions, and dispositions. Mr. Gray's start-up experience includes point-of-sale (POS), Internet and Cloud Computing companies. He has been focused on Givex since founding it with his wife in 1999.

JIM WOODSIDE

DIRECTOR, CFO

Mr. Woodside has over 25 years of senior financial experience including time with companies in the technology space. Mr. Woodside completed his CPA with KPMG and is also a CBV/Chartered Business Valuator. He has a BA from the University of Western Ontario and a Bcomm from the University of Windsor.

ROBERT MUNRO

DIRECTOR

Mr. Munro has over 20 years of experience with the Capital Pool Company ("CPC") program and has been directly involved in more than a dozen CPCs. Most recently, he was Promoter of County Capital One Ltd., a CPC which completed its Qualifying Transaction in May, 2019 with Adcore Inc. (TSX:ADCO). Mr. Munro holds a BA from the University of Western Ontario.

DIVYA KULKARNI

INDEPENDENT DIRECTOR

Ms. Kulkarni has over 20+ years of experience across Sales & Marketing, PR, Finance, Audit and General Management. She is a Director of the Kulkarni Family Private Equity Group with investments in Manufacturing, Retail, and Finance across North America, Europe and Asia, and is a Board Member and Treasurer for the disabled through Abilities to Work (affiliated with the Government of Canada and Ontario Government). She holds an Honors Bachelor of Business Administration (Co-op) from Wilfrid Laurier University.

MICHAEL CARR

INDEPENDENT DIRECTOR

Mr. Carr has over 25 years operating experience in the Internet, Cloud Computing and TravelTech industries. Currently, he's is the CEO and Board Member of Amgine, a Digital Process Automation company for business travel agencies. He is also a co-founder and board member of Matter365, a SaaS platform for legal firms. He holds a BA from York University.

MILES EVANS

INDEPENDENT DIRECTOR

Mr. Evans has over 20 years experience as a director, professional trustee and advising family offices. He is a Fellow of the Family Firm Institute and holds an Advanced Certificate in Family Wealth Advising and is a member of the National Association of Corporate Directors. He holds a BS (Hons) from the University of St. Andrews and a BA in Financial Studies from UMIST.





THANK YOU

Givex offers omnichannel POS, gift card, loyalty and stored value ticketing solutions which drive sales for our merchants, help them better understand, reward and entice their customers and ultimately make better-informed business decisions. With over 20 billion transactions worldwide and counting, our goal is to empower our merchants with knowledge and knowhow by delivering high quality customer engagement solutions on time. Whether it's 24/7 support or hassle-free upgrades, our merchants know that they can count on us to provide everything necessary for their success.



 CANADA
 USA
 EMEA
 BRAZIL
 AUSTRALIA
 HONG KONG
 CHINA
 SINGAPORE
 MEXICO
 SWITZERLAND

 +1 877 478 7733
 +1 877 478 7733
 +44 (0) 20 8865 3015
 +55 11 3443 7783
 +61 7 5322 5360
 +85 2866 9668
 +86 755 83038498
 +65 9679 6743
 +52 55 5584 6627
 +41 21 803 61 61